


NTMS Meeting

February 4, 2017
St Barnabas Church Richardson



2017 Meeting Dates



Irving

March 4 ARC Hamfest

- April 1
- May 6
- June 3
- July 1
- August 5
- September 2
- October 7
- November 4
- December 2


03/11/2017 | HamEXPO

- » 03/18/2017 | Swapfest Georgetown Tx
- » 03/24/2017 | Texas State Convention (Greater Houston Hamfest)

Providence


- » 05/19/2017 | 2017 Dayton Hamvention
- » 06/09/2017 | Ham-Com,Inc
- » CSvhfs.org July 27 2017 Albuquerque NM

Other Business




- We have contract with church which includes liability responsibility
- Purchased ARRL Insurance for Clubs
- Moved Web Page to new host Bluehost.com
 - Bob Gormley is doing a great job of making changes and updates on the web.
- Update Constitution to support obtaining a 501 C3 status with the IRS.
- Feedpoint Articles and Progress

Presentations




- Review of interesting publications
- Show and Tell on your projects
- Discuss old test equipment
- Review of HP Ap Notes or Bulletins
- Review of recent Band activity
- Review of EME activity
- Beacon Status Reports Upgrades
- Group Projects

ARRL Contest



- 10-12 June VHF
- 5-6 Aug 222 MHz and Up Distance Contest
- 19-20 Aug 10 GHz & Up Round 1
- 9-10 Aug **EME 2.3 GHz & Up**
- 9-11 **September VHF**
- 16-17 Sep 10 GHz & Up Round 2
- 7-8 Oct **EME 50 to 1296 MHz**
- 4-5 Nov EME 50 to 1296 MHz






Crossband Linear Transponder CTL

Straw Man Proposal 2/4/17



Repeater/Linear Transponder



ANT







Filter







Bandwidth TBD



10.117-10.120 GHz Experimental

10G

5.775-5.800 GHz Experimental




Control





Frequency Allocation



Input 5.77 GHx Output


10.185 GHz

5.77/3=1.923 5.77/9=0.641

5.77/27=.214


LO 7.9775 GHz

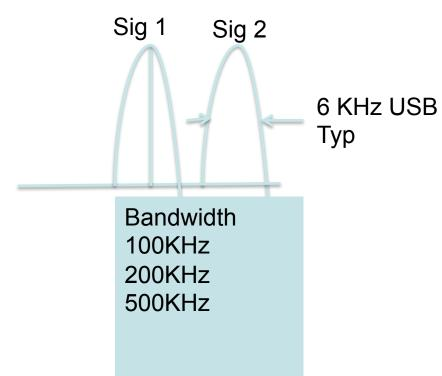
Emission Types




- CW
- SSB
- Digital
 - JT65
 - Experimental

Bandwidth Filter Selection






FCC Rules and Reg




- Not clear about allowable bandwidth of a transmission in 10 GHz band.
- Emission Type may not fit any of the current definitions well. We want W9W!
 Rules allow it but we may need to get an STA.
- Rules do not clear state the power requirements of station ID.

Operation




- My thought is to keep it simple KISS
- There is no base band required!
- White noise will be present on output signal.
- We could add a input power monitor with a threshold to squelch the transmitter. Then only ID when system is operational. (Not KISS).

Controller




- Arduino Pic Intel Other
- Robust program with fault recovery
- Method to manually reset controller
- Include a watchdog timer with reset
- Provide some telemetry (Not KISS)
- Keep Power needs low

Concept



- Novel concept that pushes the state of the art in amateur radio.
- Not fully covered in FCC rules pushes the law.
- Provides a ground based system that emulates an AMSAT project.
- Facilitates more microwave activity.
- Challenging for the group.

Call to Action



- Identify target location
- Study FCC rules more and make recommendations.
- Controller design Program and implementation
- 5 GHz receiver Mixer 10G Xmit
- ID system
- Preventive Failure Mode Analysis PFMA
- Enclosure
- Power Supply Requirements –Build
- LO with GPS system

North Texas NTMS Microwave Society

FCC Freq:

5 cm 5.650-5.850 5.650-5.925 5.650-5.850 (a), (b), (e), (r)

3 cm 10.0-10.510.0-10.510.0-10.5(a), (b), (k)

ARRL Band Plan:

```
5 Centimeters (5650.0-5925.0 MHz)
Frequency Range Emission
Bandwidth Functional Use
                                                                      NTMS
5650.0-5670.0
                            Amateur Satellite; Up-Link Only
5650.0-5675.0 0.05 - 1.0 MHz Experimental
                >= 1.0 MHz Analog & Digital; paired with 5850-5925 MHz (Note 2
5675.0-5750.0
                >= 25 kHz and <1 MHz Analog & Digital; paired with 5820-5826
5750.0-5756.0
               <= 50 kHz Analog & Digital; paired with 5826-5829 MHz
5756.0-5759.0
                < 6 kHz SSB, CW, Digital Weak-Signal
5759.0-5760.0
5760.0-5760.1 < 3kHz
                    EME
                < 6 KHz SSB, CW, Digital Weak-Signal (Note 1)
5760.1-5760.3
5760.3-5760.4
                < 3 KHz Beacons
5760.4-5761.0
                < 6 KHz SSB, CW, Digital Weak-Signal
5761.0-5775.0 <= 50 kHz Experimental
5775.0-5800.0>=100 kHz
                        Experimental
5800.0-5820.0
                    Experimental
5820.0-5826.0 >=25 kHz and <1 MHz Analog & Digital; paired with 5750-5756
                <=50 kHz Analog & Digital; paired with 5756-5759 MHz
5826.0-5829.0
5829.0-5850.0
                0.05-1.0 MHz
                                Experimental
5830.0-5850.0
                    Amateur Satellite; Down-Link Only
                >=1.0 MHz Analog & Digital; paired with 5675-5750 MHz (Note 2
5850.0-5925.0
Note 1: 5760.1 is the National Weak-Signal Calling Frequency
```

3 Centimeters (10000.000-10500.000 MHz)

Frequency Range Emission Bandwidth Functional Use

10000.00 - 10050.000 Experimental

10050.000-10100.000 <=100 kHz Analog & Digital; paired with 10300-10350

10100.000-10115.000 >=25 kHz and <1 MHz Analog & Digital; paired with 10350-10365

10115.000-10117.000 <=50 kHz Analog & Digital; paired with 10365-10367

10117.000-10120.000 Experimental

10120.000-10125.000 <=50 kHz Analog & Digital; paired with 10370-10375

10125.000-10200.000 >=1 MHz Analog & Digital; paired with 10375-10450 (Note 2)

10200.000-10300.000 Wideband Gunnplexers

10300.000-10350.000 <=100 kHz Analog & Digital; paired with 10050-10100

10350.000-10365.000 >=25 kHz and <1 MHz Analog & Digital; paired with 10100-10115

10365.000-10367.000 <=50 kHz Analog & Digital; paired with 10115-10117

10367.000-10368.300 6 kHz or less SSB, CW, Digital Weak-Signal & NBFM (Note 1

10368.300-10368.400 6 kHz or less Beacons


10368.400-10370.000 6 kHz or less SSB, CW, Digital Weak-Signal & NBFM

10370.000-10375.000 <=50 kHz Analog & Digital; paired with 10120-10125

10375.000-10450.000 >=1 MHz Analog & Digital; paired with 10125-10200 (Note 2)

10450.000-10500.000 Space, Earth & Telecommand Stations

Note 1: 10368.100 is the National Weak-Signal Calling Frequency



WWW.NTMS.ORG

18

W5H\\$97.205 Repeater station.


- (a) Any amateur station licensed to a holder of a Technician, General, Advanced or Amateur Extra Class operator license may be a repeater. A holder of a Technician, General, Advanced or Amateur Extra Class operator license may be the control operator of a repeater, subject to the privileges of the class of operator license held.
- (b) A repeater may receive and retransmit only on the 10 m and shorter wavelength frequency bands except the 28.0 21.5 1919 25
- (c) Where the transmissions of a repeater cause harmful interference to another repeater, the two station licensees are equally and fully responsible for resolving the interference unless the operation of one station is recommended by a frequency coordinator and the operation of the other station is not. In that case, the licensee of the non-coordinated repeater has primary responsibility to resolve the interference.
- (d) A repeater may be automatically controlled.
- (e) Ancillary functions of a repeater that are available to users on the input channel are not considered remotely controlled functions of the station. Limiting the use of a repeater to only certain user stations is permissible.
- (f) [Reserved]
- (g) The control operator of a repeater that retransmits inadvertently communications that violate the rules in this part is not accountable for the violative communications.
- (h) The provisions of this paragraph do not apply to repeaters that transmit on the 1.2 cm or shorter wavelength bands. Before establishing a repeater within 16 km (10 miles) of the Arecibo Observatory or before changing the transmitting frequency, transmitter power, antenna height or directivity of an existing repeater, the station licensee must give written notification thereof to the Interference Office, Arecibo Observatory, HC3 Box 53995, Arecibo, Puerto Rico 00612, in writing or electronically, of the technical parameters of the proposal. Licensees who choose to transmit information electronically should e-mail to: prcz@naic.edu.
- (1) The notification shall state the geographical coordinates of the antenna (NAD-83 datum), antenna height above mean sea level (AMSL), antenna center of radiation above ground level (AGL), antenna directivity and gain, proposed frequency and FCC Rule Part, type of emission, effective radiated power, and whether the proposed use is itinerant. Licensees may wish to consult interference guidelines provided by Cornell University.
- (2) If an objection to the proposed operation is received by the FCC from the Arecibo Observatory, Arecibo, Puerto Rico, within 20 days from the date of notification, the FCC will consider all aspects of the problem and take whatever action is deemed appropriate. The licensee will be required to make reasonable efforts in order to resolve or mitigate any potential interference problem with the Arecibo Observatory.

[54 FR 25857, June 20, 1989, as amended at 55 FR 4613, Feb. 9, 1990; 56 FR 32517, July 17, 1991; 58 FR 64385, Dec. 7, 1993; 59 FR 18975, Apr. 21, 1994; 62 FR 55536, Oct. 27, 1997; 63 FR 41205, Aug. 3, 1998; 63 FR 68980, Dec. 14, 1998; 69 FR

24997, May 5, 2004; 70 FR 31374, June 1, 2005] *WWW.NTMS.ORG*



Emissions



(a) No amateur station transmission shall occupy more bandwidth than necessary for the information rate and emission type being transmitted, in accordance with good amateur practice.

§97.305 Authorized emission types.

- 5 cm Entire band MCW, phone, image, RTTY, data, SS, test, pulse (7), (8), and (12).
- 3 cm Entire band MCW, phone, image, RTTY, data, SS, test (7), (8), and (12).
- (7) A RTTY, data or multiplexed emission using a specified digital code listed in §97.309(a) of this part or an unspecified digital code under the limitations listed in §97.309(b) of this part may be transmitted.
- (8) A RTTY or data emission having designators with A, B, C, D, E, F, G, H, J or R as the first symbol; 1, 2, 7, 9 or X as the second symbol; and D or W as the third symbol is also authorized.
- (12) Emission F8E may be transmitted.

- (d) Amateur stations transmitting in the 430-450 MHz segment, the 23 cm band, the icrowave 3.3-3.4 GHz segment, the 5.65-5.85 GHz segment, the 13 cm band, or the 24.05-24.25 GHz segment, must not cause harmful interference to, and must accept interference from, stations authorized by other nations in the radiolocation service.
- (f) Amateur stations transmitting in the following segments must not cause harmful interference to radio astronomy stations: 3.332-3.339 GHz, 3.3458-3.3525 GHz, 76-77.5 GHz, 78-81 GHz, 136-141 GHz, 241-248 GHz, 275-323 GHz, 327-371 GHz, 388-424 GHz, 426-442 GHz, 453-510 GHz, 623-711 GHz, 795-909 GHz, or 926-945 GHz. In addition, amateur stations transmitting in the following segments must not cause harmful interference to stations in the Earth exploration-satellite service (passive) or the space research service (passive): 275-277 GHz, 294-306 GHz, 316-334 GHz, 342-349 GHz, 363-365 GHz, 371-389 GHz, 416-434 GHz, 442-444 GHz, 496-506 GHz, 546-568 GHz, 624-629 GHz, 634-654 GHz, 659-661 GHz, 684-692 GHz, 730-732 GHz, 851-853 GHz, or 951-956 GHz.

- (r) In the 5 cm band:
- (1) Amateur stations transmitting in the 5.650-5.725 GHz segment must not cause harmful interference to, and must accept interference from, stations authorized by other nations in the mobile except aeronautical mobile service.
- (2) Amateur stations transmitting in the 5.850-5.925 GHz segment must not cause harmful interference to, and must accept interference from, stations authorized by the FCC and other nations in the fixed-satellite (Earth-to-space) and mobile services and also stations authorized by other nations in the fixed service. In the United States, the use of mobile service is restricted to Dedicated Short Range Communications operating in the Intelligent Transportation System.

(13) A data emission using an unspecified digital code under the limitations listed in §97.309(b) also may be transmitted. The authorized bandwidth is 100 kHz.