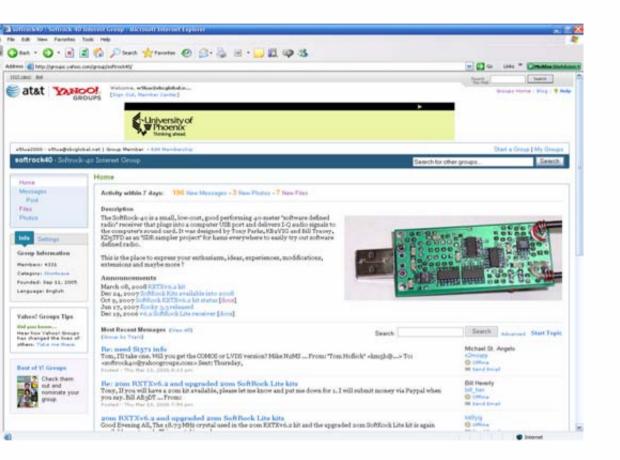


SoftRock RXTXv6.2 for 10 Meters

Al Ward W5LUA March 15, 2008

http://groups.yahoo.com/group/softrock40/



The Yahoo SoftRock40 web site is a wealth of information for building all versions of SoftRocks

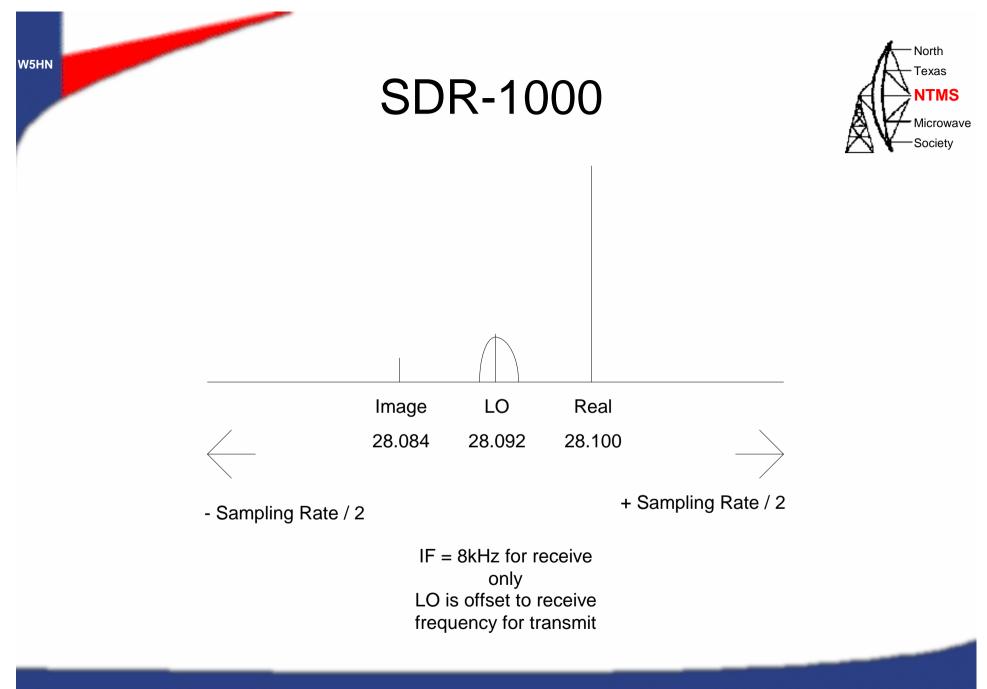
WWW.NTMS.ORG

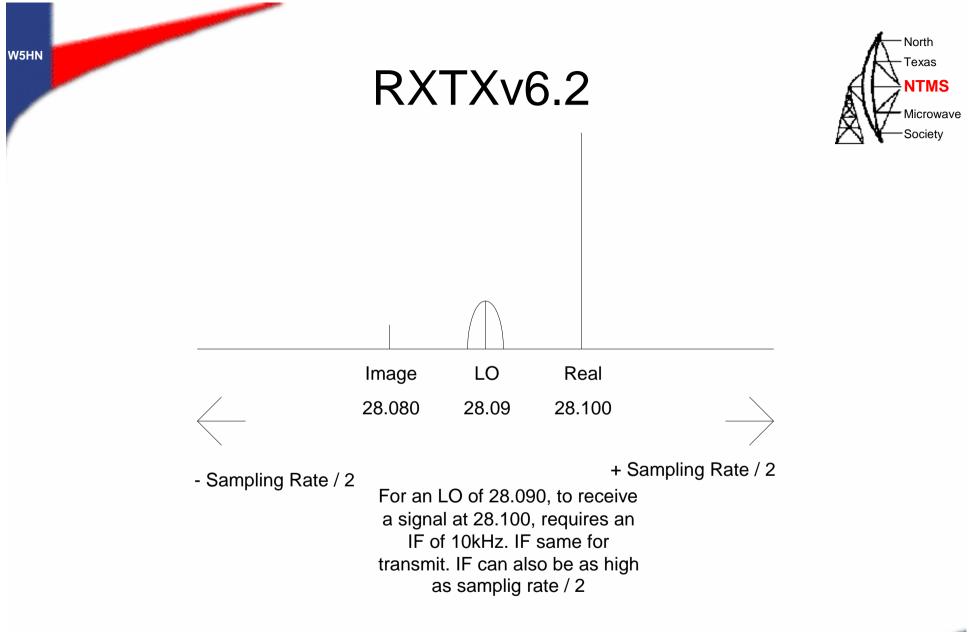
North

Texas

NTMS

Microwave Society





Note: Can NOT use standard Flex-Radio software

RXTXv6.2 for 10Meters




North Texas NTMS Microwave Society


Produced by Tony Parks – KB9YIG Cost \$50

Just add soundcard and computer Runs 1 watt @ 28 MHz, all modes supported by software

Builders notes by WB5RVZ on SoftRock web site were invaluable during assembly

K0AWU's RXTXv6.2 Installation







Bill's assistance was also invaluable during assembly

WWW.NTMS.ORG

K0AWU's Setup for 2M/MW IF Using RXTXv6.2 from KB9YIG






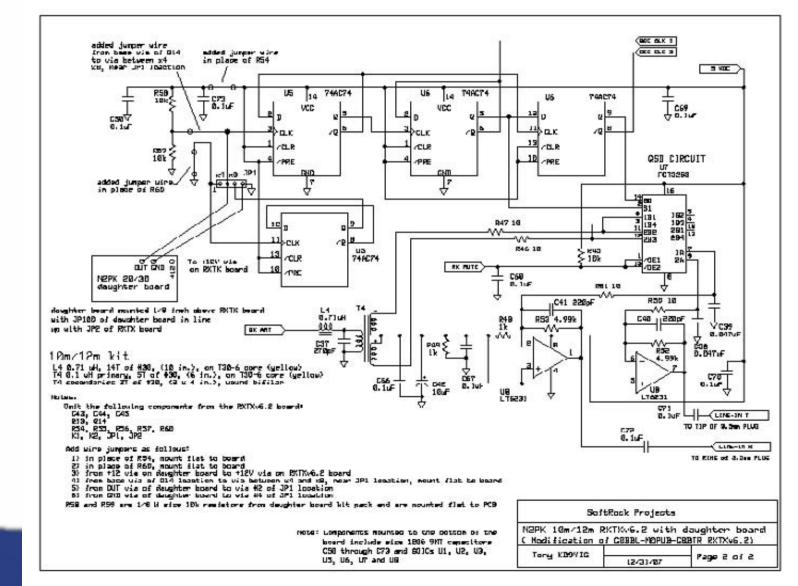
WWW.NTMS.ORG


W5HN

7

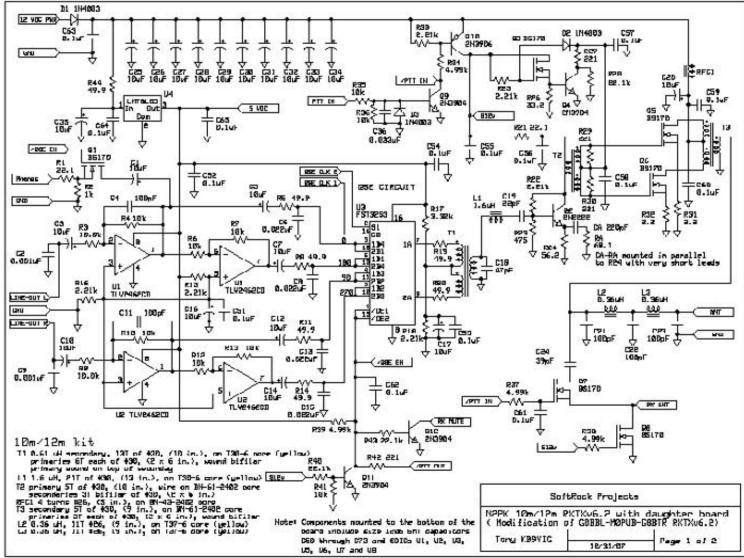


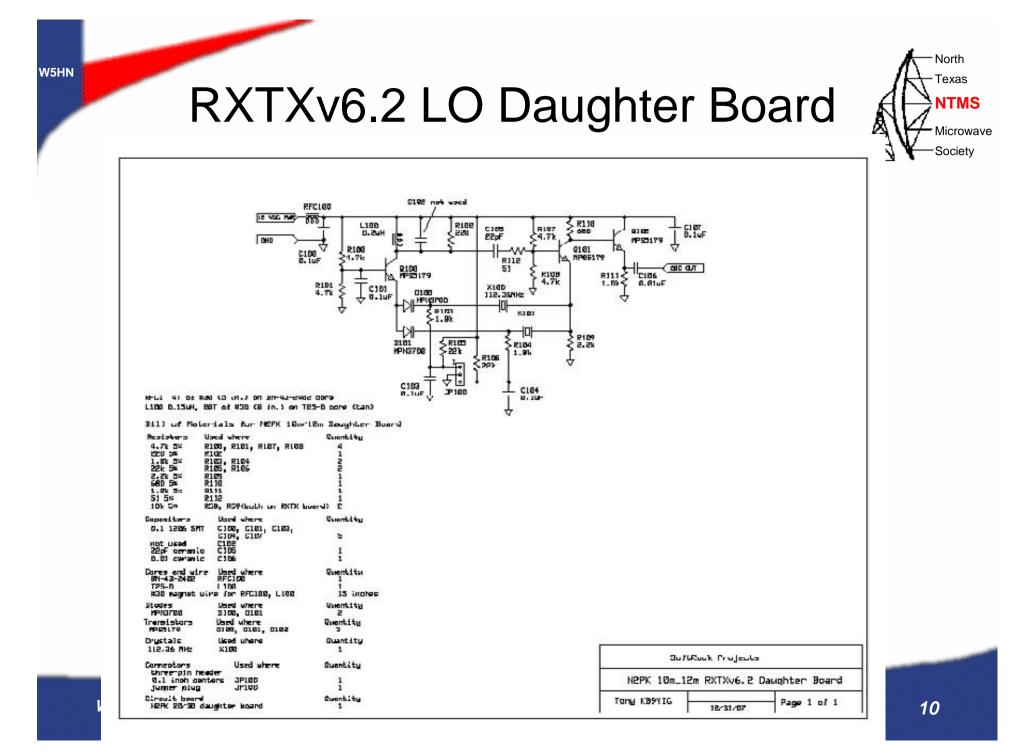
RXTXv6.2 Receiver Section







RXTXv6.2 Transmitter Section






Location of 10 .01uF chip capacitors on 10M version






11

KOAWU's Web Site



		J's Amateur Radio Web Page , VHF/UHF Weak Signal Operations From	EN37ed	»	
	KØAWU Pages	KØAWU Activity	Weak Signal Links		
	Who Is KØAWU ?	Updated Recent KØAWU News 02/17/00	Ping Jockey WSJT Chat		
	KØAWU Past & Present	Updated 144 Meter Grid Map 01/04/07	50 Mhz Prog Logger		
	KØAWU's Station Equipment 01/23/07	updated 222 Mhz Grid Map 10/15/05	2 Meter Prog Logger		
	KØAWU Tower & Antennas	Updated All Grid Maps 07/18/07	Tropo Map Live		
	KØAWU Family Page	updated 2 Mtr & Above Activity enside	Tropo Forecast Map		
	KØAWU Amplifiers 4/17/03	WSJT EME	K-Index & AU Circle		
Í	KØAWU 10Ghz Stations 9/25/06	WSJT Meteor Scatter	Misc. Links		
	KØAWU SDR Pages	10Ghz Rainscatter/Tropo 06/26.07	The DXer		
		Look up callsign at Buckmaster			
		ters VUCC 2 Meters VUCC eters WAS 432Mhz VUCC			

KOAWU's Web Site



1

KØAWU's -- Software Defined Radio Pages -- - Microsoft Internet Explorer

File Edit View Favorites Tools Help

Address a http://www.geocities.com/en37ham/

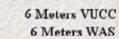
×

2

KØAWU Main Pages	KØAWU SDRs	SDR & Misc Links
Who Is KØAWU ?	updated SoftRock 144Mhz IF usus	SoftRock Yahoo Group
KØAWU Past & Present	SoftRock 80/40m RxTx 02/07	SoftRock SDR Blog
12 112 (2 117)	SoftRock 40/30m RxTx 07/07	MØKGK SDR Software
and the Brand State	SoftRock 10m RxTx 02/08	SoftRock RxTx PowerSD
KØAWU Home Page	SoftRock 144Mhz Rx/Tx 00/00	Rocky SDR Software
1998 <u>-</u> 1996)	SoftRock Interface 02/08	HighPeformanceSDR
	SDR1000 - 2 Meters 02/08	FlexRadio SDR5000 etc
	SDR1000 - VHF/UHF Future	Misc. Links

🔎 Search 👷 Favorites 🤣 🔗 🔌 🔟 🔹 🗾 🎇 🥥 🍪

Look up callsign at Buckmaster



C 2 Meters VUCC S 432Mhz VUCC

CQbilld@msn.com

Mall KØAVU



» YAHOO! GEOCITIES

Links » ()McAfee SileAduisce .

SPONSORED LINKS

¥ 🔁 Go

We Sell Data Collectors

Survey and Construction Collectors TDS, Carlson, Sinkkia and more. www.advpossys.com

Software Defined Radio -<u>JTRS, SCA</u> Distributed and wireless software infrastructure for

SCA/JTRS... www.prismtechnologies.com

ARIS Software

Convergent GSM billing, CRM, POS, post pay, prepay, WNP, mediation.... www.billvireless.com

Top Music Downloads Sites


Top 3 Music Download Sites Reviewed. Unlimited, Legal Music Downloads. www.MusicDownloadSource.info-

See your message here...

Search the Web:


Search

YAHOO!



W5HN

C Back •



Using Rocky to drive RXTXv6.2

KØAWU Softrock 28Mhz-144Mhz-10Ghz Feb 7, 2008 Tropo at : WØGHZ Softrock 28Mhz-144Mhz-10Ghz

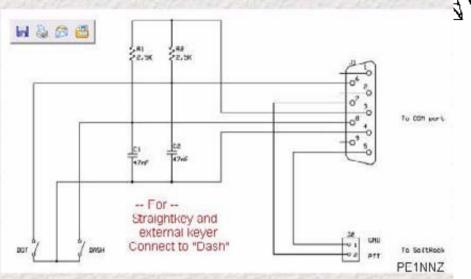
Rocky does not support SSB on transmit

KØAWU's SoftRock Interface

Feb 2007 - Softrock Universal Interface

When I first started testing my 80/40m Ver6.1 RxTX I was using MØKGK's Transceiver 1.1 software. Once I had things running I wanted to try some of the other software. I liked Rocky for weak signal operations plus Rocky now has integrated PSK31 which would be fun. PowerSDR has just an outstanding sound to it, I wanted to be able to run it as well.

Some software had a integrated keyer and some require a separate keyer. I needed a universal Softrock Computer interface. Fortunately that was not difficult and the MØKGK software could be configured to where all three programs would be compatible.





My rear panel contains a DIN connector that I use for my serial connections where I can change to various SoftRocks I use, without having to change cables on the back of the computer. The "key common" must be above ground ,so both the paddle connector (1/8" stereo connector) and the straight key/keyer connectors are isolated from chassis ground I did that with a piece of glass circuit board. As long as I was isolating things from ground, I

W5HN

North

Texas NTMS

Microwave Society

Inside my RXTXv6.2



North Texas NTMS Microwave Society


I separated the 10M receive and transmit connectors so that I could add a preamp in front of the 10M receive port to minimize LO radiation back out the receive connector. I also used RCA connectors for line input and line output – Do not use 1/8" stereo plugs. They are nothing but trouble.

WWW.NTMS.ORG

W5HN

16

My RXTXv6.2




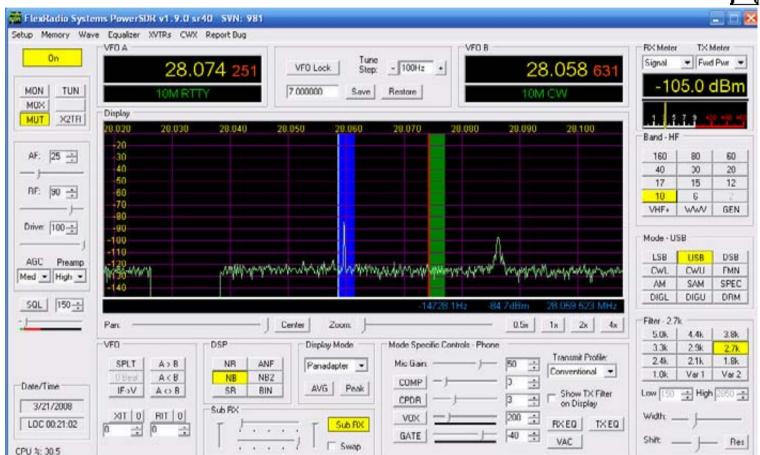




BNCs for 10M rcv and xmit RCAs for line input, output, +12V, and PTT to RS-232

Special Flex Radio Software by PE1NNZ to run RXTX Board @ W5LUA






Monitoring AA5C/B on 222.060 while listening for WD5AGO/B on 222.074 and watching 222.100 all at the same time. Nice!

WWW.NTMS.ORG

SoftRock RXTXv6.2



- I highly suggest the RadioShack Ground-Loop Isolator (pn 270-054) on both the receive and transmit (line in and line out) cables to help clean up spurs
- Thanks to K0AWU for his support during the assembly of my SoftRock!
- Now for a live Demo!
- 73 de W5LUA